

## **Product datasheet for CCRT301**

## TissueScan, Crohn's/Colitis cDNA Array I

## **Product data:**

**Product Type:** TissueScan

Array Category: Cancer Specific

Clinical Info: /assets/documents/tissuescan/ccrt301.xls

**Diagnosis:** Crohns and Colitis

Tissue: Intestine, large and small

Array Name: Crohn's/Colitis cDNA Array I

## **Product images:**



TissueScan product image.

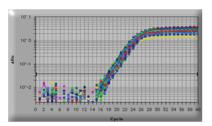
**OriGene Technologies, Inc.** 9620 Medical Center Drive, Ste 200

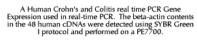
CN: techsupport@origene.cn

Rockville, MD 20850, US Phone: +1-888-267-4436 https://www.origene.com techsupport@origene.com EU: info-de@origene.com

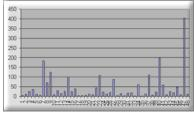








Fluoresence reading - cycle number



A Human Crohn's and Colitis real time PCR Gene Expression panel was used in SYBR Green I based real time PCR. The expression profile of human tumor necrosis factor (TNF) gene (NM\_000594) was detected using SYBR Green I protocol and performed on a PE7700.

Normalized relative expression among 48 tissue samples